Microscopic nuclear equation of state at finite temperature and stellar stability

Hong-Ming Liu (刘宏铭)¹, Jing Zhang (张晶),¹ Zeng-Hua Li (李增花)¹,^{1,*} Jin-Biao Wei (魏金标)¹,² G. F. Burgio¹,³ and H.-J. Schulze³

¹Institute of Modern Physics, Key Laboratory of Nuclear Physics and Ion-Beam Application, MOE, Fudan University, Shanghai 200433, People's Republic of China

²School of Mathematics and Physics, China University of Geosciences, Lumo Road 388, 430074 Wuhan, China

³Istituto Nazionale di Fisica Nucleare, Sezione di Catania, Dipartimento di Fisica, Universitá di Catania,

Via Santa Sofia 64, 95123 Catania, Italy

(Received 6 May 2022; accepted 20 July 2022; published 3 August 2022)

A microscopic nuclear equation of state compatible with all current astrophysical constraints constructed within the Brueckner-Hartree-Fock formalism is presented and extended in a consistent way to finite temperature. The effects of finite temperature on the properties of neutron stars are studied in detail and a universal relation regarding stellar stability is proposed.

DOI: 10.1103/PhysRevC.106.025801

I. INTRODUCTION

The determination of the nuclear equation of state (EOS) for neutron stars (NSs) currently represents a formidable theoretical challenge in nuclear astrophysics. In fact NSs are characterized by a density which spans over 14 orders of magnitude from the crust to the inner core, where significant isospin asymmetries can be present. However, whereas for cold NSs in weak beta equilibrium the EOS reduces to a relation between pressure and energy density, the dynamical evolutions of core-collapse supernovae (CCSN) [1-4], proto-NSs [5–10], and binary neutron star (BNS) mergers [11–19] require an EOS strongly dependent on the temperature T, which can rise in some cases up to a few tens or even above 100 MeV. Nuclear physics experiments in terrestrial laboratories cannot explore the high-density regions encountered in NSs, and therefore theoretical methods have to be devised for the exploration of this regime. While the subject remained rather academic for several years, the recent progress of astrophysical observations opened the possibility that theoretical speculations could be confronted with observational data. For this purpose many theoretical methods have been developed (see, e.g., [20–24] for recent reviews).

From the observational point of view, NS mass measurements are particularly relevant because they provide lower limits on the maximum gravitational mass of stable configurations. The observations of pulsars with masses around $2M_{\odot}$, which include PSR J1614-2230 ($M = 1.97 \pm 0.04 M_{\odot}$) [25] and PSR J0348 + 0432 ($M = 2.01 \pm 0.04 M_{\odot}$) [26], placed some of the most stringent constraints on the high-density EOS so far.

Gravitational waves emitted during the late inspiral phase of the BNS merger event GW170817 have allowed researchers to determine a combined tidal deformability of the two NSs [27–30]. Along with the detection of its electromagnetic counterparts, AT2017gfo [31–35], this allowed researchers to constrain the EOS of dense matter by ruling out very stiff EOSs due to an upper limit on the average tidal deformability. A lower limit on the tidal deformability could also be extracted by considering the large amount of ejected matter, which powers the kilonova AT2017gfo [36].

The Neutron Star Interior Composition Explorer (NICER) mission has recently provided two simultaneous mass and radius measurements for PSR J0030 + 0451 with $R(1.44^{+0.15}_{-0.14}M_{\odot})=13.02^{+1.24}_{-1.06}$ km [37] and $R(1.34^{+0.15}_{-0.16}M_{\odot})=12.71^{+1.14}_{-1.19}$ km [38] and for J0740 + 6620 with $R(2.08 \pm 0.07M_{\odot}) = 13.7^{+2.6}_{-1.5}$ km [39] and $R(2.072^{+0.067}_{-0.066}M_{\odot}) = 12.39^{+1.30}_{-0.98}$ km [40]. The difference between these estimates reflects the model dependence of the experimental analyses. Combining the NICER results with the limits on the NS maximum mass as well as the tidal deformability from GW170817 [29] leads to constraints on the beta-equilibrated EOS for densities in the range $1.5\rho_0 \lesssim \rho_B \lesssim 3\rho_0$ (ρ_0 being the nuclear saturation density) [39,41], which can be translated into limits for NS radii [37–42].

Theoretical EOSs are now routinely confronted with these new data, which has already lead to the exclusion of many EOSs that do not fulfill the current constraints on NS mass and radius (see, e.g., [43]). The theoretical modeling of the EOS can therefore benefit from these data, and this allows researchers to extend the preparation of theoretical nuclear EOSs in a controlled way to more exotic conditions, in particular finite temperature. So far only a few theoretical EOSs are available for this purpose [43], because useful observational constraints regarding temperature effects are still not available. In particular, among the *ab initio* theoretical calculations we mention the Brueckner-Hartree-Fock (BHF) EOSs V18 and N93 [43–47], based on the Bloch–De Dominicis approach, and those based on the variational APR EOS [48], i.e., TNTYST [49] and SRO(APR) [50]. Other approaches

^{*}zhli09@fudan.edu.cn

based on the covariant density-functional theory are available, and among those we mention Shen11 [51,52], Shen20 [53], HS(DD2) [54,55], SFHx [54,56], and FSU2H [57,58]. Also nonrelativistic Skyrme-type EOSs at finite temperature are widely used, in particular the Lattimer-Swesty EOS [59]. However, the current status of theoretical investigation is expected to change in the near future, in particular once features of the hot remnant of BNS merger events are revealed by more

sensitive next-generation gravitational-wave detectors [60]. This paper is dedicated to the construction of a theoretical nuclear EOS compatible with all current constraints on the cold EOS at high density, and extended in a microscopic way to relevant astrophysical temperatures. We continue several previous works regarding the EOS based on the BHF approach with an approximate treatment of finite temperature, i.e., the frozen correlations approximation (FCA) for the single-particle (s.p.) potential, in which the correlations at finite temperature are assumed to be the same as at T = 0 [16,17,43–45,47,61–64]. This allowed researchers to solve the equations for the in-medium scattering *K* matrix only at T = 0. In this paper we proceed to discuss results obtained by introducing temperature effects into the *K*-matrix equation, and compare with the FCA.

Our paper is organized as follows. In Sec. II we briefly discuss the theoretical formalism of the finite-temperature BHF approach, and the EOS for symmetric and pure neutron matter (PNM) at finite temperature. Useful fits are given, which may help in the calculation of the free energy, composition, and EOS of stellar matter. In Sec. III numerical results regarding thermal effects on asymmetric and beta-stable matter are presented, including the proton fraction, the maximum mass, and possible correlations with thermodynamical variables. Conclusions are drawn in Sec. IV.

II. FORMALISM

We review briefly the construction of the finite-temperature EOS and its application to stellar structure.

A. Brueckner-Bethe-Goldstone theory at finite temperature

All thermodynamic quantities of hot stellar matter of our interest can be derived from the free energy density, which consists of two contributions,

$$f = f_N + f_L,\tag{1}$$

where f_N is the nucleonic part and f_L denotes the contribution of noninteracting leptons e, μ , v_e , v_{μ} , and their antiparticles. In this paper, we employ the BHF approach for asymmetric nuclear matter at finite temperature [46,65–73] to calculate the nucleonic contribution. The essential ingredient of this approach is the in-medium interaction matrix K, which satisfies the self-consistent equations

TT /

-

$$K(\rho, x_p; E) = V + V \operatorname{Re} \sum_{1,2} \frac{|12\rangle(1 - n_1)(1 - n_2)\langle 12|}{E - e_1 - e_2 + i0} K(\rho, x_p; E)$$
(2)

and

$$e_1 = \frac{k_1^2}{2m_1} + U_1, \tag{3}$$

$$U_1(\rho, x_p) = \sum_2 n_2 \langle 12 | K(\rho, x_p; e_1 + e_2) | 12 \rangle_a$$
(4)

for the s.p. energy e_1 and potential U_1 . Here *E* is the starting energy and $x_p = \rho_p / \rho$ is the proton fraction, with proton and total baryon densities ρ_p and ρ , respectively. The multiindices 1 and 2 denote in general momentum, isospin, and spin.

In this paper the input nucleon-nucleon (NN) interaction V is the Argonne V_{18} potential [74] supplemented by compatible three-body forces (TBFs), obtained employing the same meson-exchange parameters as the two-body potential [44,75,76]. They have a strongly repulsive character at high density, at variance with the phenomenological Urbana TBF (UIX) adopted earlier [46], and the closely related chiral TBF of order N2LO [73,77–79]. The TBFs are reduced to an effective, density-dependent, two-body force by averaging over the third nucleon in the medium,

$$\overline{V}_{12}(\mathbf{r}_{12}) = \rho \int d^3 \mathbf{r}_3 \sum_{\sigma_3, \tau_3} g_{13}(r_{13})^2 g_{23}(r_{23})^2 V_{132}, \quad (5)$$

the average being weighted by the BHF correlation function $g_{\alpha}(r) = 1 - \eta_{\alpha}(r)$, related to the *r*-space defect functions in the partial waves α ,

$$\eta_{\alpha}(r) = j_{\alpha}(r) - u_{\alpha}(r), \tag{6}$$

with the free wave function (Bessel function) j_{α} , and the correlated wave function u_{α} , which takes into account the nucleon-nucleon in-medium correlations [44,61,70,75,76,80–83]. This produces an effective two-nucleon potential with operator structure

$$V_{12}(\mathbf{r}) = (\mathbf{\tau}_1 \cdot \mathbf{\tau}_2)(\mathbf{\sigma}_1 \cdot \mathbf{\sigma}_2)V_C(r) + (\mathbf{\sigma}_1 \cdot \mathbf{\sigma}_2)V_S(r) + V_I(r) + S_{12}(\hat{\mathbf{r}})[(\mathbf{\tau}_1 \cdot \mathbf{\tau}_2)V_T(r) + V_Q(r)],$$
(7)

where $S_{12}(\hat{r}) = 3(\sigma_1 \cdot \hat{r})(\sigma_2 \cdot \hat{r}) - \sigma_1 \cdot \sigma_2$ is the tensor operator and the five components V_O , O = C, S, I, T, Q depend on the nucleon densities ρ_n and ρ_p .

At finite temperature, n(k) in Eqs. (2) and (4) is a Fermi distribution. For a given density and temperature, these equations have to be solved self-consistently along with the equations for the auxiliary chemical potentials $\tilde{\mu}_{n,p}$:

$$\rho_i = 2\sum_k n_i(k) = 2\sum_k \left[\exp\left(\frac{e_i(k) - \tilde{\mu}_i}{T}\right) + 1 \right]^{-1}.$$
 (8)

Within this approximation, the nucleonic free energy density is [68,70,71]

$$f_N = \sum_{i=n,p} \left[2\sum_k n_i(k) \left(\frac{k^2}{2m_i} + \frac{1}{2} U_i(k) \right) - Ts_i \right], \quad (9)$$

where

$$s_i = -2\sum_k \{n_i(k)\ln n_i(k) + [1 - n_i(k)]\ln[1 - n_i(k)]\}$$
(10)

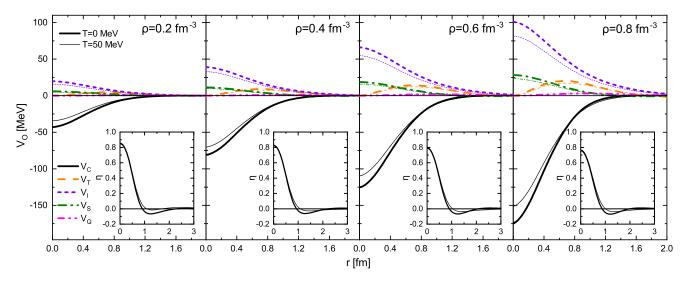


FIG. 1. The averaged TBF components, Eq. (7), as a function of the radial distance in symmetric nuclear matter for different values of the nucleon density ρ at T = 0 (thick curves) and T = 50 MeV (thin curves). ${}^{1}S_{0}$ defect functions are shown in the insets. See text for details.

is the entropy density for the component *i* treated as a free Fermi gas with spectrum $e_i(k)$.

All necessary thermodynamical quantities are derived in a consistent way from the total free energy density f, namely, the chemical potentials μ_i , pressure p, internal energy density ε , and entropy density s are

$$\mu_i = \frac{\partial f}{\partial \rho_i} \Big|_{T, \{\rho_j\}_{j \neq i}},\tag{11}$$

$$p = \rho^2 \frac{\partial (f/\rho)}{\partial \rho} \Big|_T = \sum_i \mu_i \rho_i - f, \qquad (12)$$

$$\varepsilon = f + Ts, \quad s = -\frac{\partial f}{\partial T}\Big|_{\{\rho_i\}}.$$
 (13)

In order to simplify and speed up the numerical procedure, we previously often employed the FCA [8,71,84], in which the s.p. potentials $U_i(k)$ at finite temperature are approximated by the ones calculated at T = 0, and thus the Bethe-Goldstone equation (2) needs only to be solved at T = 0. This means that the correlations at $T \neq 0$ are assumed to be essentially the same as at T = 0. In this paper we go beyond the FCA, and solve the system of Eqs. (2)–(8) at finite temperature.

It should be noted that while the two-body potential V is considered temperature independent, there are some notable effects of temperature on the averaged TBF, namely, the defect functions, Eq. (6), change slightly at finite temperature due to the T dependence of the K matrix. This is illustrated in Fig. 1, where the five TBF components, Eq. (7), and the defect function in the $\alpha = {}^{1}S_{0}$ channel (insets) are plotted as functions of the radial distance, for symmetric nuclear matter (SNM) at several values of the nucleon density, comparing results at T = 0 and 50 MeV. (The results in beta-stable matter are very similar.) One can clearly see that the five components are all weakened at finite temperature, which is due to an increase of the defect functions and thus a reduction of the correlation functions g in Eq. (5). In other words, at finite T interacting nucleons are kept at larger distance and the effective "core" of the NN interaction increases. In conclusion, the TBFs turn out to be weakened in hot matter. This has consequences for the EOS, as discussed in the next section.

B. EOS for symmetric and pure neutron matter

According to the formalism just illustrated, we start by displaying in Fig. 2 the free energy per nucleon, $F/A = f_N/\rho$, as a function of the nucleon density ρ , for symmetric nuclear matter $(x_p = 1/2)$ and pure neutron matter $(x_p = 0)$, for several values of temperature between 0 and 70 MeV. Results of the FCA (dashed curves) and the exact calculations (solid curves, labeled BHF here and throughout this paper) are shown. At T = 0 the free energy coincides with the internal energy and the corresponding SNM curve is the usual nuclear matter saturation curve. For PNM the temperature effect is less pronounced due to the larger Fermi energy and free energy of the neutrons at a given density. Comparing BHF and FCA procedures, one notes differences at low density and high temperature (caused by a great importance of temperature effects $\sim T/e_F$) as well as at high density, where the reduction of the TBF strength causes a clearly visible softening of F/A at $\rho \gtrsim 0.4 \text{ fm}^{-3}$ for both SNM and PNM in the BHF procedure.

This effect will not be seen when disregarding temperature effects on the TBF, as in the FCA or for example in the recent results [73] obtained within the same BHF approach at finite temperature using a chiral two-nucleon potential with consistent N2LO Δ TBF [78,79], which produces a much softer EOS with respect to our V18 + TBF model.

As in our previous publications we provide analytical fits of the free energy $F/A(\rho, T)$ for SNM/PNM and BHF/FCA according to the following functional form:

$$\frac{F}{A}(\rho, T) = a\rho + b\rho^{c} + d + \tilde{a}t^{2}\rho$$
$$+ \tilde{b}t^{2}\ln(\rho) + (\tilde{c}t^{2} + \tilde{d}t^{\tilde{e}})/\rho, \qquad (14)$$

where t = T/(100 MeV) and F/A and ρ are given in MeV and fm⁻³, respectively. The parameters of the fits are listed

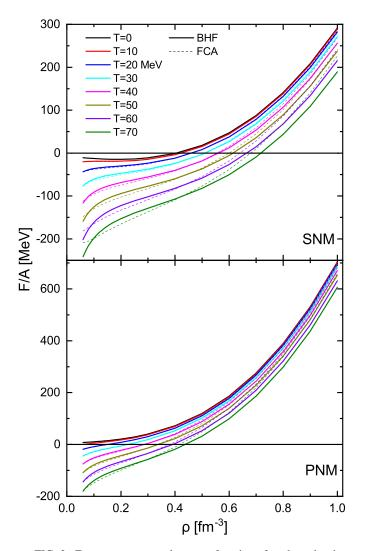


FIG. 2. Free energy per nucleon as a function of nucleon density for symmetric (upper panel) and pure neutron matter (lower panel). The temperatures vary from 0 to 70 MeV in steps of 10 MeV. Results for BHF (solid curves) and FCA (dashed curves) procedures are compared.

in Table I (*a*, *b*, *c*, *d* are identical for BHF and FCA by construction) and are valid in the ranges of density $[0.05 \leq \rho \leq 1 \text{ fm}^{-3}]$ and temperature $[5 \leq T \leq 70 \text{ MeV}]$. The rms deviations of fits and data are better than 1 MeV for FCA and 4 MeV for the BHF procedure.

TABLE I. Parameters of the fit for the free energy per nucleon F/A, Eq. (14), for SNM and PNM in BHF and FCA procedures.

	а	b	с	d	ã	\tilde{b}	ĩ	ã	ẽ
BHF					-203 -195				
FCA					-144 -92				

C. Hot stellar matter

For asymmetric nuclear matter, it turns out that the dependence on proton fraction can be very well approximated by a parabolic law at zero [46,85] as well as at finite temperature [64,72]:

$$\frac{F}{A}(\rho, T, x_p) \approx \frac{F}{A}(\rho, T, 0.5) + (1 - 2x_p)^2 \frac{F_{\text{sym}}}{A}(\rho, T) \quad (15)$$

with the free symmetry energy

$$\frac{F_{\text{sym}}}{A}(\rho, T) = \frac{F}{A}(\rho, T, x_p = 0) - \frac{F}{A}(\rho, T, x_p = 0.5).$$
 (16)

Therefore, for the treatment of beta-stable matter, it is only necessary to provide parametrizations for SNM and PNM, as by Eq. (14). The free symmetry energy determines the composition of stellar matter, which is governed by both the strong and the weak interaction involving leptons. We have shown in [64] that going beyond the parabolic approximation affects the results for NS structure only in a very marginal way.

In this paper we study exclusively beta-stable and neutrinofree nuclear matter, which might not necessarily be a good approximation for merger simulations [17,86,87] and is surely not adequate for supernovae and the first seconds of life of a proto-NS, where the effects of trapped neutrinos are essential [6,7,20,46]. In beta-stable nuclear matter containing nucleons and leptons as relevant degrees of freedom, the matter composition is determined by imposing chemical equilibrium and charge-neutrality conditions at given baryon density ρ , along with baryon charge conservation, i.e.,

$$\mu_n - \mu_p = \mu_e = \mu_\mu, \tag{17}$$

$$\sum_{i} Q_i \rho_i = 0, \tag{18}$$

where the various chemical potentials are obtained from the total free energy density f according to Eq. (11). Once the composition $\{\rho_i\}(\rho)$ is found, the total pressure pand the internal energy density ε can be calculated through the thermodynamical relations Eqs. (12) and (13).

The $p(\varepsilon)$ relation is the essential input for solving the well-known hydrostatic equilibrium equations of Tolman, Oppenheimer, and Volkov (TOV) [88], which provide mass M and radius R for a chosen central value of the density ρ_c . The solution of the TOV equations depends on the temperature profile T(r), as obtained from realistic simulations of astrophysical scenarios at finite temperature such as core-collapse supernovae, proto-NSs, and binary NS mergers. In this paper, we continue our simplified analysis of the global effects of finite temperature on the stability of a NS merger remnant (see, e.g., [10,16,17]), by employing frequently used isentropic temperature profiles at constant $S/A = s/\rho = 0, 1, 2, \ldots$ throughout the stellar matter.

The BHF approach provides only the EOS for the bulk matter region $\rho \gtrsim 0.1 \text{ fm}^{-3}$ without cluster formation, which is therefore joined with the low-density Shen20 [53] EOS, as described in detail in [46]. The maximum-mass domain that we are interested in is in any case hardly affected by the structure of this low-density transition region [46]. The choice

of the crust model can influence the predictions of radius and related deformability to a small extent, of the order of 1% for $R_{1.4}$ [46,89,90], which is negligible for our purpose. Even neglecting the crust completely, NS radius and deformability do not change dramatically [91].

III. RESULTS

In the following we present the results of our numerical calculations regarding the composition of hot NS matter and the structure of NSs. One goal is to explore eventual differences between the results obtained with the FCA and BHF procedures.

A. Hot stellar matter

Figure 3 shows several properties of beta-stable chargeneutral matter as a function of baryon density for several values of fixed entropy S/A, obtained using either the FCA (dashed curves) [47] or the full BHF procedure (solid curves). All curves end at their the maximum mass configuration.

Figure 3(a) shows the temperature profiles. One notes that the main difference between the FCA and BHF procedures is the nonmonotonic behavior in the latter case. This is again due to the softening of the EOS at high density caused by weakened TBF (see Fig. 2), which due to the relation Eq. (13) yields a much larger entropy for given temperature than in the FCA. The monotonically rising profiles in [73] are similar to the FCA for the same reason. In detail, for S/A = 2.5 the temperatures reach about 50 MeV at high density in the BHF case, and up to 70 MeV for the FCA, which are typical values for NS mergers [16,17] and proto-NSs [10]. In the crust region the temperatures vanish, so that NS radii are well defined for the isentropic profiles.

Figure 3(b) shows the proton fraction, which is increased by thermal effects in particular in the low-density regime. In fact, leptons become rather numerous as a result of Fermi distributions at finite temperature and, because of the chargeneutrality condition, this increases the proton fraction and the isospin symmetry of nuclear matter. On the other hand, at high density thermal effects are less important and do not change the composition appreciably when increasing entropy. We notice that the proton fraction with the V18 EOS is relatively large, and at T = 0 it exceeds at relatively low density ≈ 0.37 fm⁻³ the threshold value $x_{DU} \approx 0.13$ for the opening of the direct Urca cooling reactions [23,92]. Therefore mediummass NSs can cool down very rapidly, in agreement with NS mass distributions, as illustrated in our recent works [93–95].

In [43] we identified the ratio of the thermal pressure and the cold pressure,

$$p_{\text{ratio}} \equiv \frac{p_{\text{th}}}{p_0}(\rho, T) = \frac{p(\rho, x_T, T) - p(\rho, x_0, 0)}{p(\rho, x_0, 0)}, \quad (19)$$

where x_0 and x_T are the proton fractions of cold and hot betastable matter [18,43], as an important indicator for the strength of thermal effects on stellar stability. This quantity is shown in Fig. 3(c). Again important qualitative differences between BHF and FCA results are evident, namely, the BHF thermal

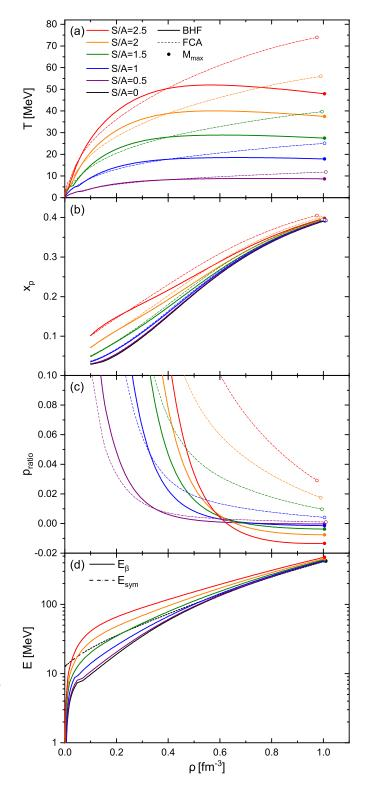


FIG. 3. NS matter properties for fixed specific entropy S/A profiles as a function of the baryon density: (a) temperature, (b) proton fraction, (c) thermal pressure ratio Eq. (19), and (d) energy per nucleon E_{β} of beta-stable matter and symmetry energy E_{sym} at T = 0. All curves end at the central density of their respective M_{max} configuration, indicated by a marker. Results for BHF (solid curves) and FCA (dashed curves) procedures are compared.

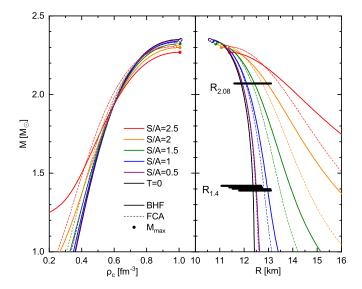


FIG. 4. The gravitational NS mass vs the central density (left panel) and the radius (right panel) for several values of S/A, obtained with the BHF/FCA (solid/dashed curves) procedures. All curves end at their respective M_{max} configuration, indicated by a marker. The horizontal black bars indicate the limits on $R_{2.08}$ and $R_{1.4}$ obtained in the combined NICER + GW170817 data analyses of [39,41,42], relevant for the cold EOS.

pressure becomes negative at certain threshold densities, also due to the dropping temperature profiles in Fig. 3(a). In our previous analysis [16,17,43,47] we already pointed out the relatively low thermal pressure in the FCA procedure due to the fact that beta-stable matter becomes more isospin symmetric at high temperature. Now that feature is even more enhanced in the full BHF procedure as a consequence of the weakened repulsion of the TBF.

For completeness we display in Fig. 3(d) the energy per nucleon of beta-stable matter for the BHF case, where a moderate dependence on the entropy is clearly visible. Also the symmetry energy at T = 0 is shown (dashed curve), the value at saturation being about 32 MeV, together with a slope parameter $L \approx 67$ MeV. A more detailed comparison of the cold BHF EOS with experimental constraints is given in [23,63,96]. We have also checked that the free symmetry energy depends only very weakly on the entropy.

B. Stellar structure

The features of the temperature-dependent EOS are reflected in Fig. 4, where the gravitational mass vs radius and central density relations are plotted for several values of *S*/*A*. Those relations are obtained in the standard way by solving the TOV equations for beta-stable and charge-neutral matter. The figure also shows recent mass-radius results of the NICER mission for the pulsars J0030 + 0451 [37,38] and J0740 + 6620 [39–42]. The combined (strongly model-dependent) analysis of both pulsars together with GW170817 event observations [27,28] yields improved limits on $R_{2.08} = 12.35 \pm 0.75$ km [39], but in particular on the radius $R_{1.4}$, namely, 12.45 ± 0.65 km [39], 11.94^{+0.76}_{-0.87} km [42],

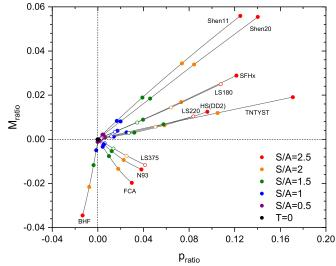


FIG. 5. Correlation between relative change of the maximum gravitational mass, Eq. (20), and the pressure ratio at the center of the star, Eq. (19), for different S/A and different EOSs.

and $12.33^{+0.76}_{-0.81}$ or $12.18^{+0.56}_{-0.79}$ km [41], which are shown as horizontal black bars. The cold BHF V18 EOS is well compatible with these constraints, and also its maximum mass $M_{\text{max}} \approx 2.36 M_{\odot}$ exceeds the currently known lower limits. Some theoretical analyses of the GW170817 event indicate also an upper limit on the maximum mass of $\approx 2.2-2.4 M_{\odot}$ [97–100], with which the V18 EOS would be compatible as well. However, those are very model dependent, in particular on the still to be determined temperature dependence of the EOS [17,101,102].

Regarding the hot EOS, in Fig. 4 we observe that the maximum masses obtained with the BHF procedure (full dots) are slightly smaller than the corresponding FCA ones (open dots), and both are smaller than the cold configuration (solid black). But the dependence on entropy is weak. On the other hand, a more important dependence on the entropy is evident for the radius of stable mass configurations smaller than two solar masses. One observes a systematic expansion of the hot NS due to thermal effects, in particular of the less massive objects. The effect arises mostly from the expansion of the outer core and crust at finite temperature [90]. This explains the somewhat larger radii obtained with the BHF procedure in comparison to the FCA, because up to $\rho \lesssim 0.4 \ {\rm fm^{-3}}$ the temperature at fixed S/A is slightly larger in the former case [see Fig. 3(a)], which causes a larger expansion. In fact for very high masses (large densities) the behavior is opposite. Of course this particular effect is a consequence of assuming idealized isentropic temperature profiles and might not be relevant in practice.

C. Hot maximum mass and EOS

In Fig. 5 we investigate in more detail the dependence of the maximum gravitational mass on entropy, and the relation to properties of the underlying EOS. For this purpose, following [43], we plot the relative change of the gravitational

maximum mass,

$$M_{\rm ratio} \equiv \frac{M_{\rm max}^{\rm hot} - M_{\rm max}^{\rm cold}}{M_{\rm max}^{\rm cold}},$$
(20)

against the thermal pressure ratio of Eq. (19), shown in Fig. 3(c), taken at the central density of the $M_{\text{max}}^{\text{hot}}$ star. Apart from V18 BHF and FCA results, we also show in this plot the results obtained for several other finite-temperature EOSs that are compatible with the current NS mass observations, namely, yielding $2.1M_{\odot} < M_{\text{max}} < 2.4M_{\odot}$. These are the BHF EOS N93 in FCA [43–47]; TNTYST [49] based on the variational APR EOS [48]; and Shen11 [51,52], Shen20 [53], HS(DD2) [54,55], and SFHx [54,56], which are based on the covariant density-functional theory. We also include the set of Lattimer-Swesty EOSs LS180/220/375 [59], which are Skyrme-type EOSs and predict too low or too high M_{max} but share the same finite-*T* extension to different cold EOSs and are therefore useful for the theoretical analysis, as performed in [43].

For all EOSs one observes a nearly linear relation between M_{ratio} and p_{ratio} with varying *S/A*. Nearly all sectors of the M_{ratio} - p_{ratio} plane are occupied by different EOSs, apart from $M_{\text{ratio}} > 0$, $p_{\text{ratio}} < 0$. Even for the hottest S/A = 2.5 configuration studied, the relative change of the maximum mass is limited to less than about 5% decrease for the BHF EOSs and LS375, and increase for the others. In particular we notice that the three versions of the LS EOS produce both positive and negative M_{ratio} , depending on the stiffness of the cold EOS. In fact, as already found in [43], the magnitude of the thermal effects depends on the nucleon effective mass and also on the stiffness of the cold part. For comparison, in [73] the maximum mass is nearly constant; in the hottest case S/A = 3 the increase is not larger than 1%.

In [43] we found for a fixed S/A = 2 a linear correlation between M_{ratio} and p_{ratio} , even involving a large number of EOSs that do not respect the above limits on M_{max} . In order to generalize this correlation to arbitrary values of S/A, we note that the dependence of both M_{ratio} and p_{ratio} on S/A is approximately parabolic. This suggests to consider appropriately rescaled quantities for a "universal relation". We found that rescaling both quantities by the square of the central core temperature T_c of the given fixed-S/A profile produces a satisfactory correlation that is displayed in Fig. 6. For any EOS (respecting the M_{max} constraint) and any thermal condition, the values of $M_{\rm ratio}/T_c^2$ and $p_{\rm ratio}/T_c^2$ are linearly correlated. In other words, an EOS featuring a certain value of p_{ratio}/T_c^2 is expected to produce M_{ratio}/T_c^2 in a narrow interval, and vice versa. For example, a vanishing effect of temperature on M_{max} , $M_{\rm ratio} = 0$, is expected for an EOS with $0.06 < p_{\rm ratio}/T_c^2 <$ 0.13, and a decrease of M_{max} for smaller values. Of course, the proposed correlation should be verified for other finite-TEOSs once they become available.

For further illustration, we show in Fig. 7 the mass-radius relations for all considered EOSs at T = 0 and S/A = 2. In the latter case, the radii increase according to the temperature profiles like Fig. 3(a) (see [43]), as discussed before for the BHF EOSs in relation with Fig. 4. The maximum mass either increases or decreases for hot stars, as summarized in Fig. 5.

PHYSICAL REVIEW C 106, 025801 (2022)

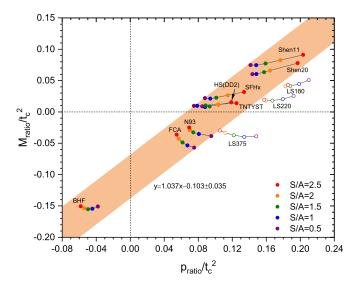


FIG. 6. As Fig. 5, but p_{ratio} and M_{ratio} scaled by the squared core temperature of the proper stellar profile, $t_c \equiv T_c/100 \text{ MeV}$.

IV. SUMMARY

In conclusion, we presented improved microscopic calculations of the temperature dependence of the high-density nuclear EOS in the BHF formalism including realistic twobody and three-body forces. Results are built upon a cold EOS that fulfills all current observational constraints regarding in particular NS mass and radius.

The approach goes beyond the FCA by computing the temperature-dependent s.p. energy and also the averaged TBF self-consistently. The latter effect reduces the effectively repulsive action of the TBF due to weakened nuclear correlation functions, and thus renders the thermal pressure negative in high-density beta-stable matter, and leads to a small decrease of the maximum gravitational NS mass with temperature,

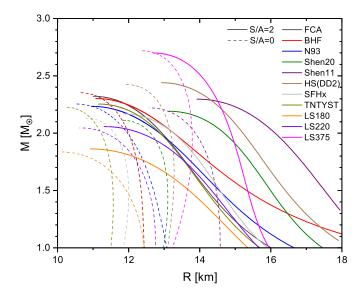


FIG. 7. The gravitational mass vs the radius for the T = 0 and S/A = 2 cases, for all considered EOSs shown in Figs. 5 and 6.

up to about 2% for a S/A = 2 temperature profile. We also devised a universal relation relating relative changes of maximum gravitational mass and core thermal pressure for the currently available set of finite-*T* EOSs. In all cases temperature effects on stellar structure are limited to a few percent, which will be difficult to disentangle from future observations of NS merger remnants, for example.

However, the finite-*T* extension of the BHF formalism used here comprises only temperature effects arising from the Fermi distribution functions in Pauli operator and momentum integrals, whereas the input (meson-exchange) two- and three-body forces are assumed temperature independent. A consistent inclusion of temperature effects in these quantities has not been attempted so far and will be a serious theoretical challenge for the future, as we have shown that they might change the predictions qualitatively, in particular regarding increase or decrease of the maximum mass.

In this paper our analysis was restricted to idealized isentropic temperature profiles, which might not be adequate for realistic astrophysical scenarios. In this regard also the effect of neutrino trapping was completely disregarded in this schematic investigation, which focused on the temperature effects of the strong interaction in simplified isentropic conditions. The neutrino contributions to thermal energy density and pressure might also cause a substantial change of the maximum mass [11-14]. But for a consistent analysis much more detailed simulations are required.

A further important issue to consider is the hypothetical appearance of strange baryonic matter in the NS core. A few finite-temperature EOSs including hyperons are available [84,103,104], but not all comply with the current $\approx 2M_{\odot}$ lower limit on the maximum gravitational mass of cold nonrotating NSs. In any case, from many past studies it is known that the presence of hyperons increases the maximum mass of hot (proto-)NSs, allowing a possible "delayed collapse" phenomenon during the proto-NS cooldown (see, e.g., [6,8,84,105] and references therein).

ACKNOWLEDGMENTS

This work is sponsored by the National Natural Science Foundation of China under Grants No. 11975077 and No. 11475045 and the China Scholarship Council File No. 201806100066. We further acknowledge partial support from "PHAROS," COST Action Grant No. CA16214, and from ASI-INAF Grant No. 2017-14-H.O.

- [1] A. Burrows, Rev. Mod. Phys. 85, 245 (2013).
- [2] C. Constantinou, B. Muccioli, M. Prakash, and J. M. Lattimer, Phys. Rev. C 89, 065802 (2014).
- [3] H.-T. Janka, T. Melson, and A. Summa, Annu. Rev. Nucl. Part. Sci. 66, 341 (2016).
- [4] B. Müller, Living Reviews in Computational Astrophysics 6, 3 (2020).
- [5] A. Burrows and J. M. Lattimer, Astrophys. J. 307, 178 (1986).
- [6] M. Prakash, I. Bombaci, M. Prakash, P. J. Ellis, J. M. Lattimer, and R. Knorren, Phys. Rep. 280, 1 (1997).
- [7] J. A. Pons, S. Reddy, M. Prakash, J. M. Lattimer, and J. A. Miralles, Astrophys. J. 513, 780 (1999).
- [8] O. E. Nicotra, M. Baldo, G. F. Burgio, and H.-J. Schulze, Astron. Astrophys. 451, 213 (2006).
- [9] A. Li, X. R. Zhou, G. F. Burgio, and H.-J. Schulze, Phys. Rev. C 81, 025806 (2010).
- [10] G. F. Burgio, V. Ferrari, L. Gualtieri, and H.-J. Schulze, Phys. Rev. D 84, 044017 (2011).
- [11] V. Paschalidis, Z. B. Etienne, and S. L. Shapiro, Phys. Rev. D 86, 064032 (2012).
- [12] J. D. Kaplan, C. D. Ott, E. P. O'Connor, K. Kiuchi, L. Roberts, and M. Duez, Astrophys. J. **790**, 19 (2014).
- [13] M. Marques, M. Oertel, M. Hempel, and J. Novak, Phys. Rev. C 96, 045806 (2017).
- [14] S. Lalit, M. A. A. Mamun, C. Constantinou, and M. Prakash, Eur. Phys. J. A 55, 10 (2019).
- [15] M. V. Beznogov, D. Page, and E. Ramirez-Ruiz, Astrophys. J. 888, 97 (2020).
- [16] A. Figura, J.-J. Lu, G. F. Burgio, Z.-H. Li, and H.-J. Schulze, Phys. Rev. D 102, 043006 (2020).
- [17] A. Figura, F. Li, J.-J. Lu, G. F. Burgio, Z.-H. Li, and H.-J. Schulze, Phys. Rev. D 103, 083012 (2021).
- [18] C. A. Raithel, V. Paschalidis, and F. Özel, Phys. Rev. D 104, 063016 (2021).

- [19] P. S. Koliogiannis and C. C. Moustakidis, Astrophys. J. 912, 69 (2021).
- [20] J. M. Lattimer and M. Prakash, Phys. Rep. 621, 127 (2016).
- [21] M. Oertel, M. Hempel, T. Klähn, and S. Typel, Rev. Mod. Phys. 89, 015007 (2017).
- [22] G. F. Burgio and A. F. Fantina, Astrophys. Space Sci. Libr. 457, 255 (2018).
- [23] G. Burgio, H.-J. Schulze, I. Vidaña, and J.-B. Wei, Prog. Part. Nucl. Phys. **120**, 103879 (2021).
- [24] J. R. Stone, Universe 7, 257 (2021).
- [25] P. Demorest et al., Nature (London) 467, 1081 (2010).
- [26] J. Antoniadis et al., Science 340, 1233232 (2013).
- [27] B. P. Abbott et al., Phys. Rev. Lett. 119, 161101 (2017).
- [28] B. P. Abbott et al., Phys. Rev. Lett. 121, 161101 (2018).
- [29] B. P. Abbott et al., Astrophys. J. Lett. 892, L3 (2020).
- [30] L. Baiotti, Prog. Part. Nucl. Phys. 109, 103714 (2019).
- [31] E. Pian et al., Nature (London) 551, 67 (2017).
- [32] D. A. Coulter *et al.*, Science **358**, 1556 (2017).
- [33] P. S. Cowperthwaite et al., Astrophys. J. 848, L17 (2017).
- [34] M. Nicholl et al., Astrophys. J. 848, L18 (2017).
- [35] K. D. Alexander et al., Astrophys. J. 848, L21 (2017).
- [36] D. Radice, A. Perego, F. Zappa, and S. Bernuzzi, Astrophys. J. 852, L29 (2018).
- [37] M. C. Miller et al., Astrophys. J. 887, L24 (2019).
- [38] T. E. Riley *et al.*, Astrophys. J. **887**, L21 (2019).
- [39] M. C. Miller et al., Astrophys. J. Lett. 918, L28 (2021).
- [40] T. E. Riley et al., Astrophys. J. Lett. 918, L27 (2021).
- [41] G. Raaijmakers, S. K. Greif, K. Hebeler, T. Hinderer, S. Nissanke, A. Schwenk, T. E. Riley, A. L. Watts, J. M. Lattimer, and W. C. G. Ho, Astrophys. J. Lett. **918**, L29 (2021).
- [42] P. T. H. Pang, I. Tews, M. W. Coughlin, M. Bulla, C. Van Den Broeck, and T. Dietrich, Astrophys. J. 922, 14 (2021).
- [43] J.-B. Wei, G. F. Burgio, A. R. Raduta, and H.-J. Schulze, Phys. Rev. C 104, 065806 (2021).

- [44] Z. H. Li, U. Lombardo, H.-J. Schulze, and W. Zuo, Phys. Rev. C 77, 034316 (2008).
- [45] Z. H. Li and H.-J. Schulze, Phys. Rev. C 78, 028801 (2008).
- [46] G. F. Burgio and H.-J. Schulze, Astron. Astrophys. 518, A17 (2010).
- [47] J.-J. Lu, Z.-H. Li, G. F. Burgio, A. Figura, and H.-J. Schulze, Phys. Rev. C 100, 054335 (2019).
- [48] A. Akmal, V. R. Pandharipande, and D. G. Ravenhall, Phys. Rev. C 58, 1804 (1998).
- [49] H. Togashi, K. Nakazato, Y. Takehara, S. Yamamuro, H. Suzuki, and M. Takano, Nucl. Phys. A 961, 78 (2017).
- [50] A. S. Schneider, C. Constantinou, B. Muccioli, and M. Prakash, Phys. Rev. C 100, 025803 (2019).
- [51] H. Shen, H. Toki, K. Oyamatsu, and K. Sumiyoshi, Prog. Theor. Phys. **100**, 1013 (1998).
- [52] H. Shen, H. Toki, K. Oyamatsu, and K. Sumiyoshi, Astrophys. J. Suppl. Series 197, 20 (2011).
- [53] H. Shen, F. Ji, J. Hu, and K. Sumiyoshi, Astrophys. J. 891, 148 (2020).
- [54] M. Hempel and J. Schaffner-Bielich, Nucl. Phys. A 837, 210 (2010).
- [55] S. Typel, G. Röpke, T. Klähn, D. Blaschke, and H. H. Wolter, Phys. Rev. C 81, 015803 (2010).
- [56] A. W. Steiner, M. Hempel, and T. Fischer, Astrophys. J. 774, 17 (2013).
- [57] L. Tolos, M. Centelles, and A. Ramos, Astrophys. J. 834, 3 (2017).
- [58] L. Tolos, M. Centelles, and A. Ramos, Publ. Astron. Soc. Aust. 34, e065 (2017).
- [59] J. M. Lattimer and D. F. Swesty, Nucl. Phys. A 535, 331 (1991).
- [60] M. Maggiore *et al.*, J. Cosmol. Astropart. Phys. **2020**, 050 (2020).
- [61] X. R. Zhou, G. F. Burgio, U. Lombardo, H.-J. Schulze, and W. Zuo, Phys. Rev. C 69, 018801 (2004).
- [62] G. F. Burgio, A. Drago, G. Pagliara, H.-J. Schulze, and J.-B. Wei, Astrophys. J. 860, 139 (2018).
- [63] J.-B. Wei, J.-J. Lu, G. F. Burgio, Z.-H. Li, and H.-J. Schulze, Eur. Phys. J. A 56, 63 (2020).
- [64] F. Li, J.-J. Lu, Z.-H. Li, C.-Y. Chen, G. F. Burgio, and H.-J. Schulze, Phys. Rev. C 103, 024307 (2021).
- [65] C. Bloch and C. De Dominicis, Nucl. Phys. 7, 459 (1958).
- [66] C. Bloch and C. De Dominicis, Nucl. Phys. 10, 181 (1959).
- [67] C. Bloch and C. De Dominicis, Nucl. Phys. **10**, 509 (1959).
- [68] A. Lejeune, P. Grange, M. Martzolff, and J. Cugnon, Nucl. Phys. A 453, 189 (1986).
- [69] I. Bombaci, Astron. Astrophys. 305, 871 (1996).
- [70] M. Baldo and L. S. Ferreira, Phys. Rev. C 59, 682 (1999).
- [71] Nuclear Methods and the Nuclear Equation of State, edited by M. Baldo (World Scientific, Singapore, 1999)
- [72] W. Zuo, Z. H. Li, A. Li, and G. C. Lu, Phys. Rev. C 69, 064001 (2004).
- [73] D. Logoteta, A. Perego, and I. Bombaci, Astron. Astrophys. 646, A55 (2021).
- [74] R. B. Wiringa, V. G. J. Stoks, and R. Schiavilla, Phys. Rev. C 51, 38 (1995).
- [75] P. Grangé, A. Lejeune, M. Martzolff, and J.-F. Mathiot, Phys. Rev. C 40, 1040 (1989).
- [76] W. Zuo, A. Lejeune, U. Lombardo, and J. F. Mathiot, Nucl. Phys. A 706, 418 (2002).

- [77] Z. H. Li and H.-J. Schulze, Phys. Rev. C 85, 064002 (2012).
- [78] M. Piarulli, L. Girlanda, R. Schiavilla, A. Kievsky, A. Lovato, L. E. Marcucci, S. C. Pieper, M. Viviani, and R. B. Wiringa, Phys. Rev. C 94, 054007 (2016).
- [79] I. Bombaci and D. Logoteta, Astron. Astrophys. 609, A128 (2018).
- [80] D. W. E. Blatt and B. H. J. McKellar, Phys. Rev. C 11, 614 (1975).
- [81] S. A. Coon, M. D. Scadron, P. C. McNamee, B. R. Barrett, D. W. E. Blatt, and B. H. J. McKellar, Nucl. Phys. A 317, 242 (1979).
- [82] Z.-H. Li and H.-J. Schulze, Phys. Rev. C 94, 024322 (2016).
- [83] J.-J. Lu, Z.-H. Li, C.-Y. Chen, M. Baldo, and H.-J. Schulze, Phys. Rev. C 98, 064322 (2018).
- [84] G. F. Burgio, H.-J. Schulze, and A. Li, Phys. Rev. C 83, 025804 (2011).
- [85] I. Bombaci, T. T. S. Kuo, and U. Lombardo, Phys. Rep. 242, 165 (1994).
- [86] M. G. Alford and S. P. Harris, Phys. Rev. C 98, 065806 (2018).
- [87] P. Hammond, I. Hawke, and N. Andersson, Phys. Rev. D 104, 103006 (2021).
- [88] S. L. Shapiro and S. A. Teukolsky, Black Holes, White Dwarfs and Neutron Stars: The Physics of Compact Objects (Wiley, New York, 2008).
- [89] M. Baldo, G. F. Burgio, M. Centelles, B. K. Sharma, and X. Viñas, Phys. At. Nucl. 77, 1157 (2014).
- [90] M. Fortin, C. Providência, A. R. Raduta, F. Gulminelli, J. L. Zdunik, P. Haensel, and M. Bejger, Phys. Rev. C 94, 035804 (2016).
- [91] C. Y. Tsang, M. B. Tsang, P. Danielewicz, F. J. Fattoyev, and W. G. Lynch, Phys. Lett. B 796, 1 (2019).
- [92] D. G. Yakovlev, A. D. Kaminker, O. Y. Gnedin, and P. Haensel, Phys. Rep. 354, 1 (2001).
- [93] J.-B. Wei, G. F. Burgio, and H.-J. Schulze, MNRAS 484, 5162 (2019).
- [94] J.-B. Wei, G. F. Burgio, and H.-J. Schulze, Universe 6, 115 (2020).
- [95] J. B. Wei, G. F. Burgio, H.-J. Schulze, and D. Zappalà, MNRAS 498, 344 (2020).
- [96] G. F. Burgio, H.-J. Schulze, I. Vidaña, and J.-B. Wei, Symmetry 13, 400 (2021).
- [97] M. Shibata, S. Fujibayashi, K. Hotokezaka, K. Kiuchi, K. Kyutoku, Y. Sekiguchi, and M. Tanaka, Phys. Rev. D 96, 123012 (2017).
- [98] B. Margalit and B. D. Metzger, Astrophys. J. 850, L19 (2017).
- [99] L. Rezzolla, E. R. Most, and L. R. Weih, Astrophys. J. 852, L25 (2018).
- [100] M. Shibata, E. Zhou, K. Kiuchi, and S. Fujibayashi, Phys. Rev. D 100, 023015 (2019).
- [101] S. Khadkikar, A. R. Raduta, M. Oertel, and A. Sedrakian, Phys. Rev. C 103, 055811 (2021).
- [102] A. Bauswein, S. Blacker, G. Lioutas, T. Soultanis, V. Vijayan, and N. Stergioulas, Phys. Rev. D 103, 123004 (2021).
- [103] C. Ishizuka, A. Ohnishi, K. Tsubakihara, K. Sumiyoshi, and S. Yamada, J. Phys. G 35, 085201 (2008).
- [104] M. Oertel, F. Gulminelli, C. Providência, and A. R. Raduta, Eur. Phys. J. A 52, 50 (2016).
- [105] A. R. Raduta, M. Oertel, and A. Sedrakian, MNRAS 499, 914 (2020).